

# QUARTERFOLD

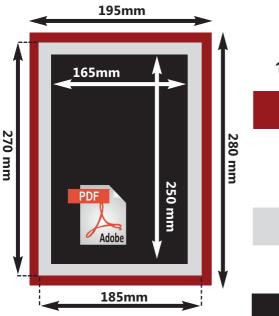
# 185mm x 270mm Trim COLDSET PRINT SPECIFICATION



Output resolution	1200 dpi
Image resolution	150 ppi
Total ink coverage	<b>240%</b>
Maximum black	<b>95%</b>
Dot gain	<b>26%</b>

# www.mortonsprint.com

## PDF size & templates - 800 web Quarterfold



# **Centre spread PDF**

### 380mm x 280mm PDF Size 360mm x 270mm Document size

The centre spread can have text and images that run across the gutter. The red, grey and black areas are exactly as explained above.

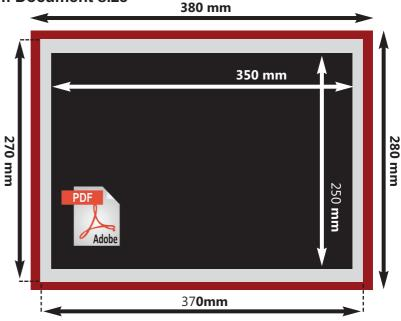
# Single page PDF

### 195mm x 280mm PDF Size 185mm x 270mm Document size

The red area is the bleed area. Bleed extends out 5mm from the edge of your finished document. All images or colour that prints to the edge of your document should be extended into this area to avoid the chance of any white lines appearing.

The grey area is the non-print area. Any Text placed in this area will run very close to the edge of the document and could possibly get trimmed off.

The black area is the critical image area. Text or images including folios should not exist outside this area.



### PDF size & templates - 800 web Quarterfold

# **Spread PDFs**

# This is an e

# This is an



# INCORRECT

If you have a spread over two pages other than a centre spread the pages must still be sent as single PDFs. In this instance images can go over the gutter. Please make sure that headline text is spaced either side of the exact centre to avoid any letters being split as this will not join up exactly when printed.

# 







PDF

Adobe

#### 400 mm

# Please Note!

The PDF size should not be confused with the finished newspaper size found on your quote form.

# Type & rule guidance


### **Coloured type**

Below are the ideal minimum point sizes for when producing type out of more than one of the four process colours:



### Reversed & coloured type on coloured backgrounds

Below are the ideal minimum point sizes for when producing type out of more than one of the four process colours:



### Examples

Arial 10pt text 1 coloured background **M** 100%



2 coloured background M 100% Y 100%

### Arial 12pt text

4 coloured background C 100% M 30% Y 100% K 15%

### Design guidance

10pt text

Type should not be reversed on a yellow background

10pt text

Type should not be reversed on light coloured backgrounds C 10% Y 10%

#### Rules

Below are the ideal minimum point sizes for when producing rules out of more than one colour.

	Rules
1 col	.5pt
2 col	3pt
3 and 4 col	4pt

#### **Registration issues**

It's very difficult to get four separately printed colours to line up exactly on a newspaper press. The smaller the text or rule the harder it is to print clearly without any ghosting appearing so please take in to account the information given on this page. See the example below of how things can sometimes appear when the information on this page is not taken in to account.

# Example